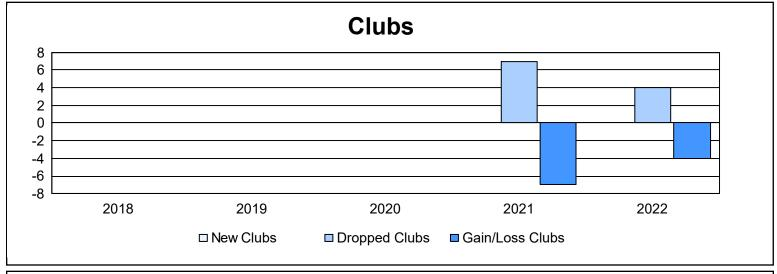
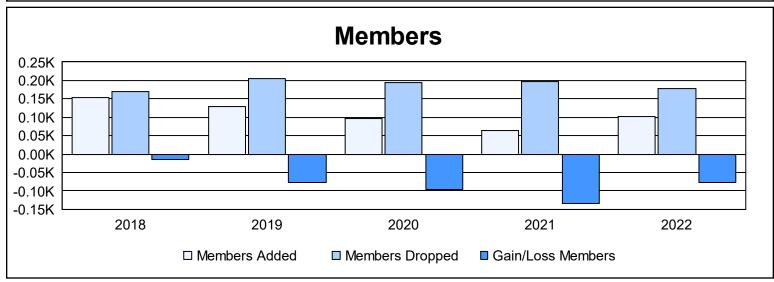
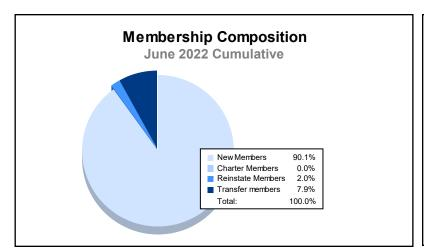
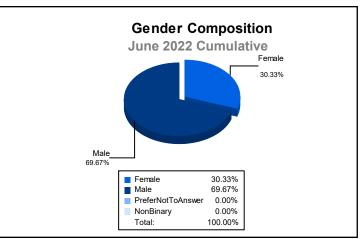
District 105 N As of June 2022 Cumulative

Year	New Clubs	Dropped Clubs	Gain/ Loss Clubs	New Members	Charter Members	Reinstate Members	Transfer Members	Total Member Added	Total Members Dropped	Gain/ Loss Members
2017-2018	0	0	0	144	3	2	5	154	169	-15
2018-2019	0	0	0	112	2	7	7	128	205	-77
2019-2020	0	0	0	59	4	7	26	96	193	-97
2020-2021	0	7	-7	51	3	3	6	63	196	-133
2021-2022	0	4	-4	91	0	2	8	101	177	-76
Average	0	2	-2	91	2	4	10	108	188	-80









MBR0065 Page 2 of 2 6/8/2023 7:58:11AM